Mortgage and Real Estate News That Matters

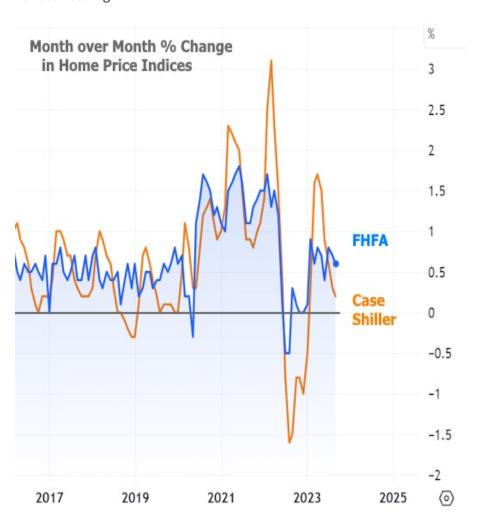



Today brings the release of the two main home price indices (HPIs) for the month of September (yeah, there's a bit of a lag).

The S&P Case Shiller HPI rose to prominence in the run up to the financial crisis (back then it was just Case Shiller), and has been a mainstay of home price tracking ever since. While there is a national version of the data, Case Shiller's more popular HPI focuses on the 20 largest metro areas. The 20 city index is understandably more volatile (smaller sample size = more volatility), but some would say more indicative of what the average American is seeing.

The Federal Housing Finance Agency (FHFA) oversees Fannie and Freddie, the enterprises that set conforming mortgage guidelines and guarantee a vast majority of mortgage debt. The FHFA also publishes the nation's broadest HPI. It's notably less volatile than Case Shiller, but both tend to be moving in the same direction at any given time.

In the current release, for instance, Case Shiller reported a 0.2% increase in prices month-over-month whereas FHFA saw a 0.6% increase. Both numbers are 0.1% below last month's revised reading.





John "Demo" Lender VP of Lending, Demo Mortgage Co.

mbslive.net P: (704) 555-1212 M: (407) 555-1234 10014 Normal Blvd. Charlotte NC 28044 NMLS: 123456





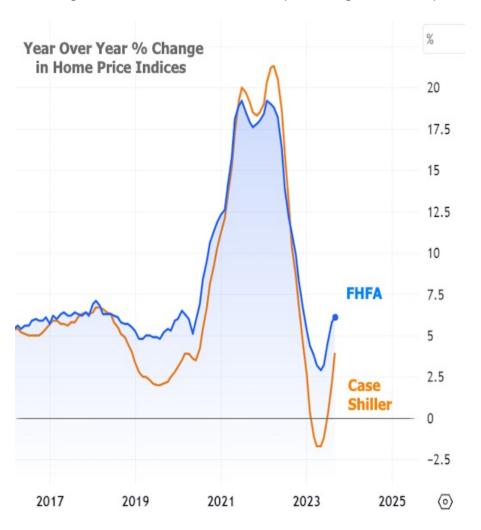
Christina "Demo" Realtor

Managing Partner, Real Estate Company, LLC.

mbslive.net
P: (704) 555-1212
M: (980) 555-1212
social+test@mbslive.net
12954 S. Broad St.
Charlotte NC 28031



Year-over-year numbers help put the trends in perspective. In not so many words, prices are leveling off in moderately stronger territory after early 2023's shift. That shift was "deceleration" according to FHFA and outright "contraction" according to Case Shiller's several months spent in negative territory.



The 6.0% year-over-year increase in the FHFA HPI is based on one of the several data sets that the agency publishes. One of the data sets is more broad and only updated quarterly. Today's quarterly update of that index means that 2024's new conforming loan limits can be calculated. The number should be \$766,550, pending official confirmation from FHFA.