
# MBS & TREASURY MARKETS

Daily Coverage. Industry Leading Perspective.

# MBS Recap: A Little Early Excitement



Matthew M. Loan Senior Loan Officer, Mortgage Company, LLC.

mbslive.net P: (704) 867-5309 M: (980) 867-5309

1050 W. Main St. Charlotte NC 28031 NMLS: #987654321





Christina "Demo" Realtor

Managing Partner, Real Estate Company, LLC.

mbslive.net P: (704) 555-1212 M: (980) 555-1212 social+test@mbslive.net

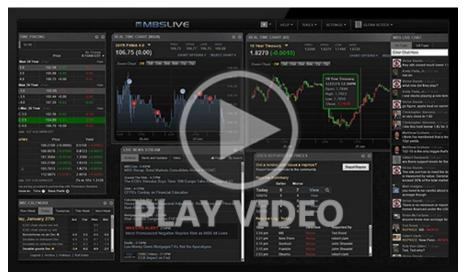
12954 S. Broad St. Charlotte NC 28031



# A Little Early Excitement

MBS Recap Matthew Graham | 3:34 PM

Bonds began the day with a bit of excitement following Trump comments on raising EU tariffs to 50%. The reaction was bigger than warranted based on the time of day/week as well as the fact that it's the Friday before a 3 day weekend. All that to say, markets were easier than normal to push around with seemingly relevant headlines. By the time human traders were sorting things out, stocks and bonds were moving back in the opposite direction. The day ultimately ended with modest gains, but at levels that represent the 4th weakest close in 3 months. Ho hum in the bigger picture, but better than a sharp stick in the eye.



Watch the Video

#### **MBS Morning**

10:37 AM Wait... So Tariffs Are Good or Bad For Bonds Now?

#### Alert

#### 11:13 AM Down a Quarter Point From Highs

1:32 PM

#### Econ Data / Events

- ONEW Home Sales
  - 743k vs 692k f'cast, 724k prev

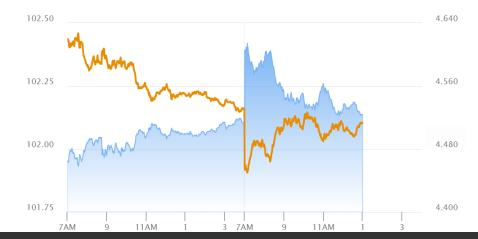
- 10:07 AM Initial pop toward lower yields on EU tariff escalation is slowly reversing. MBS still up 2 ticks (.06) and 10yr still down 2.4bps at 4.512
- 11:13 AM MBS up 1 tick (.03) but down a quarter point from AM highs. 10yr down 1.7bps at 4.519 vs AM lows of 4.45

### Lock / Float Considerations

Bonds/rates find themselves in the unpleasant position of not knowing where their next big impetus for improvement will come from. While it's true that rates can fall despite an obvious catalyst, this is nonetheless not a float-friendly environment. The only foreseeable exceptions would be for seriously weak economic data or a miraculous improvement in the debt issuance outlook.

## Technicals/Trends in 10yr (why 10yr)

- Ceiling/Support (can be used as "lock triggers")
  - o **4.64**
  - **4.48**
- Floor/Resistance
  - **3.99**
  - **4.05**
  - **4.12**
  - **4.19**
  - **4.34**
  - **4.40**



### **MBS & Treasury Markets**

© MBS Live, LLC. All rights reserved. This newsletter is a service of MBS Live.

22.May	23.May
<b>30YR UMBS 5.5 3 Month</b>	10 Year Treasury

MBS

IND5		
30YR UMBS 5.5		+
30YR UMBS 6.0		+
30YR GNMA 5.5		+
15YR UMBS-15 5.0		+
	US Treasuries	
10 YR	4.514%	-0.022%
2 YR	3.994%	+0.002%
30 YR	5.038%	-0.007%
5 YR	4.082%	-0.007%

**Open Dashboard** 

Share This