
# MBS & TREASURY MARKETS

Daily Coverage. Industry Leading Perspective.

## MBS Recap: Underwhelming (But Friendly) Conclusion



Joe Rapisarda Mortgage Broker, Pacific Community Lender

Vacavillehomeloans.com M: 707-208-1916

190 South Orchard Ave #B115 Vacaville CA 95688-\_\_\_\_ 230222





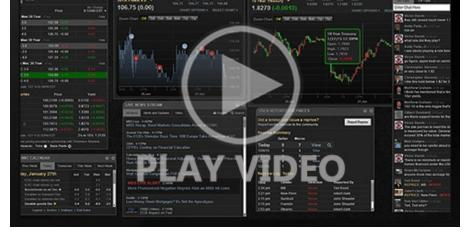
### Underwhelming (But Friendly) Conclusion

MBS Recap Matthew Graham | 4:59 PM

The present week didn't manage to offer nearly as much excitement as the previous few examples, but that's not necessarily a bad thing considering yields/rates are near the lower boundary of their recent ranges. Today looked like it may have been a higher rate day at the start of the session, but bonds arrested the selling trend and reversed course after dovish comments from Fed's Waller. Europe's close was also beneficial for US bonds, helping us get all the way back into modestly stronger territory before trading levels flat-lined into the U.S. close.



© MBS Live, LLC. All rights reserved. This newsletter is a service of MBS Live.



Watch the Video

#### **MBS Morning**

11:00 AM Unofficial 4 Day Weekend

1:17 PM

#### Econ Data / Events

- • Philly Fed Index
  - -4.0 vs -1 f'cast, -4.0 prev
  - Leading Indicator Index
    - -0.1 vs -0.1 f'cast, -1.0 prev

#### Market Movement Recap

- 10:09 AM Moderately weaker overnight, following European bonds, but bouncing back a bit after AM data. MBS down 1 tick (.03) and 10yr up 2.7bps at 4.419
- 12:20 PM Decent rally at 11am. 10yr now down 1bp at 4.382. MBS up 3 ticks (.09).
- 03:09 PM flat all afternoon. 10yr down 1.8bps at 4.374 and MBS up 5 ticks (.16).

#### Lock / Float Considerations

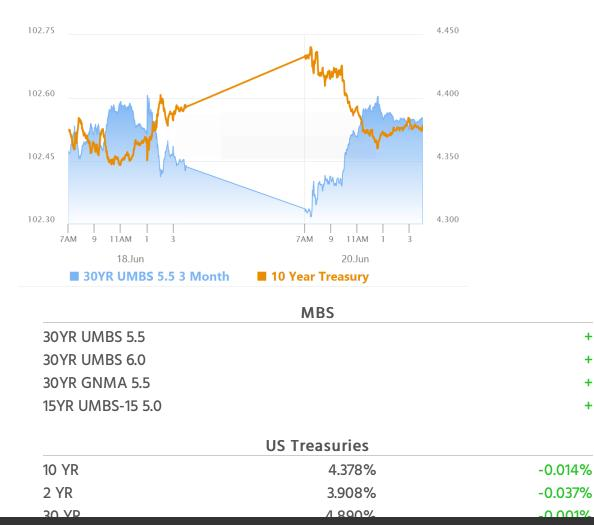
The incoming week's calendar is multifaceted in terms of economic data and Fed speakers. Both are worth a reaction in rates, but the data is the market's preference at the moment. On that note,

Monday's Services PMI is a capable market mover and introduces some event risk. That said, none of the data is capable of fundamentally altering the narrative. That leaves risk/reward fairly balanced. Technicians and trend followers may note our nearness to lower range boundaries and thus feel a bit more defensive, however.

#### Technicals/Trends in 10yr (why 10yr)

- Ceiling/Support (can be used as "lock triggers")
  - **4.64**
  - **4.48**
- Floor/Resistance
  - o 3.99
  - · 4.05
  - **4.12**
  - **4.19**
  - **4.34**
  - · 4.40





+

+

+

+

© MBS Live, LLC. All rights reserved. This newsletter is a service of MBS Live.

50 TK	4.03078	-0.00178
5 YR	3.963%	-0.028%

Open Dashboard

Share This