HOUSING NEWSLETTER

The Week's Most Important Housing News

Rates Closing in on 8 Month Lows

After going to great lengths to explain why the Fed Funds Rate isn't the same as mortgage rates, we'll now have to discuss how the Fed nonetheless found a way to push rates lower this week.

We already know the Fed held rates steady last week, and we've discussed the fact that mortgage rates wouldn't necessarily have fallen even if the Fed had cut the Fed Funds Rate. But mortgage rates definitely respond in real time to changes in the EXPECTATIONS for the Fed Funds Rate in the future, and that was a key motivation this week.

This arguably began as early as the end of last week with comments from the Fed's Chris Waller that were much more open to the notion of a near-term rate cut than the consensus at last week's Fed meeting. That sentiment shifted into an even higher gear on Monday following a series of comments from Fed Vice Chair Bowman who plainly said that it was time to consider cutting and that it could happen as early as July if inflation pressure is contained.

A day later, Fed Chair Powell began 2 days of scheduled congressional testimony in which he arguably struck a more rate-friendly tone compared to last week's press conference. In a nutshell, the Fed just wants to rule out any tariff-related inflation surprises but is otherwise ready and willing to cut. Both stocks and bonds cheered the news, and bonds got an extra boost from some weaker labor market data that was concurrent with Powell on Tuesday.



Heather Woods

Branch Manager- Broker-Loan Originator, The Woods Mortgage Team-Powered By My Community Mortgage

www.WoodsMortgageTeam.com M: (210) 392-8299 heatherwoods@mychomeloans.co m

Humble TX 77346 833399



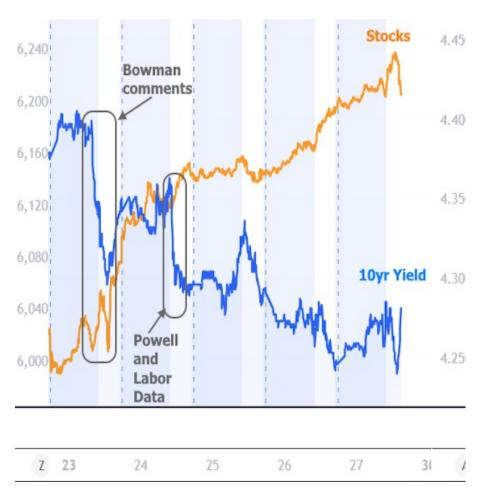


Jennifer Yoingco

Realtor, Walzel Properties

www.houstonsuburb.com M: (832) 286-8636 Jenyoingco7@gmail.com 15420 Ridge Park Dr Houston TX 77095 648293

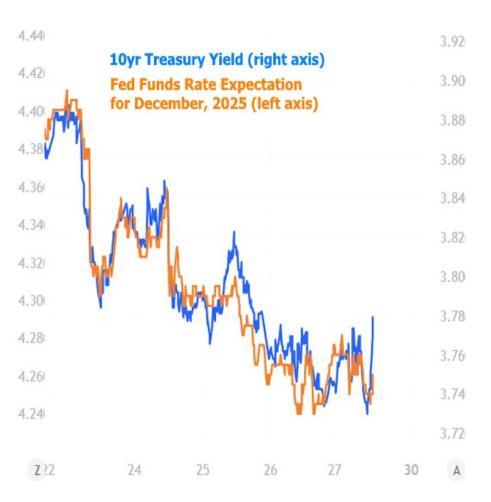




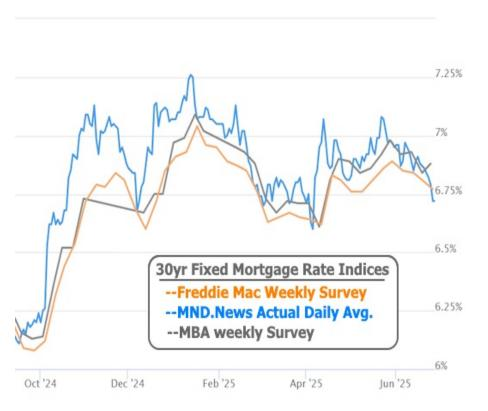




If there was any doubt that Fed rate expectations were a driving force, the following chart overlays Fed Funds Futures (a tradeable security that allows the market to bet on the Fed Funds Rate in the future) and the 10yr Treasury yield (a ubiquitous yard stick for longer term interest rates, like mortgages).



The bond market improvement translated as it normally does to mortgage rates. The following chart shows broad indexes for best-case-scenario rates. By Thursday, MND's daily index was at the lowest level since early April.



From here, it would only take a few more solid days for rates to be back to the lowest levels since October 2024. The coming week certainly has enough in terms of economic data to create that sort of movement. The catch is that the move has an equal chance of being higher or lower, depending on how the data comes in.